

# Weatherbars Door Surrounds & DIY Products

For Timber, Composite & PVC Doors



## **Quality** you can trust

All Exitex draught and weather seals are manufactured to the highest standards, incorporating many unique patented features.

#### **Aluminium**

Hardened High Tensile to BS 1474

#### **Anodising**

15-25 Micrometres to BS 3987

#### **Powder Coating**

60-80 Micrometres to BS 6496

#### Solid EPDM Rubber Gaskets

to BS 4255

#### **Cellular EPDM Rubber Gaskets**

to SS243705A1, SS81813

#### **PVC**

Gaskets to BS 7412

#### ISO 9001:2015

Quality Management System Certified

#### ISO 27001:2017

Security Management System Certified



Key



Wheelchair Friendly



Moderate Exposure



Severe Exposure

2-7

56-57





### Weatherbars, Door Surrounds & DIY Products

Mobility weatherbars inward & outward opening

#### **Thresholds**

Floor Trims

Mobility weatherbars inward opening	8-20
Mobility weatherbars outward opening	20-25
Non mobility weatherbars inward opening	26-29
Non mobility weatherbars outward opening	29
Accessories	30
Aluminium Tiebars	31-32
Deflectors / Garage Door Seals	33-36
Bi-Fold Threshold	37
Stable Door Kit	38
Lock Edges for composite doors	39-40
Hinge Edges for composite doors	41-42
Door Surrounds	43-44
DIY Products	45-49
Acoustic Seals	50-51
Display Stands	52-55

### MXS 15/67 Frame Specific

#### Inward


#### Ref: 1.01.0389

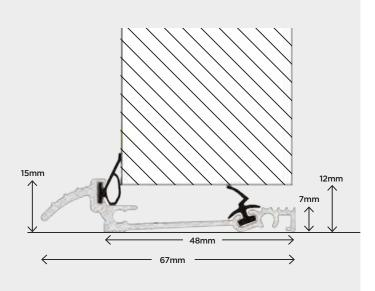
Accepts internal frame specific endcaps

Easily removable for remedial work

Available in bright silver & gold

In sizes 870mm to 3000mm











### MXS 15/72 Frame Specific

#### Inward


#### Ref: 1.01.0387

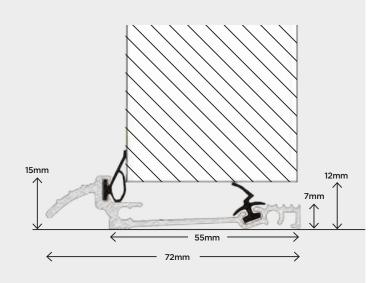
Accepts internal frame specific endcaps

Easily removable for remedial work

Available in bright silver & gold

In sizes 870mm to 3000mm











### **Aluminium Outward Infills**

for MXS 15/67 Ref: 1.01.0396

for MXS 15/72 Ref: 1.01.0388

Converts MXS 15 Frame Specific to outward opening

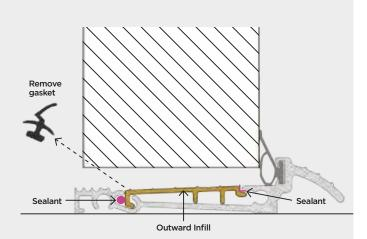
Remove gasket as per illustration

Insert aluminium infill

Available in bright silver and gold

In sizes 1000mm to 3000mm











### **MXS 15 Frame Specific Internal Endcaps**

#### Cut weatherbar to size

#### MXS 15/67 endcaps available

Deceuninck 2833 Sculptured
Duraflex 7504 Comp Sculptured
Ecoframe P60 Bevelled
Eurocell EWS031 Comp Bevelled
Halo Rustique PVC Sculptured
Halo System 10 PVC Bevelled
Liniar LSW018 Comp Sculptured
Plastmo Index Bevelled

#### Fit endcaps then screw to frame

Plastmo Vogue Sculptured
Profile 22 Optima Comp Bevelled
Rehau S706 Comp Bevelled
Rehau Total 70 Comp Bevelled
Spectus Elite 63 Bevelled
Synseal Legend Comp Bevelled
Veka Comp Sculptured
Veka Halo System 10 Comp Bevelled
Veka Halo Rustique Comp Scupltured

#### Easily removed

#### MXS 15/72 endcaps available

Kommerling C70 Bevelled Rehau S706 Bevelled Spectus Elite 70 Bevelled Swish 24/7 Sculptured Veka M70 Bevelled

### Threshex

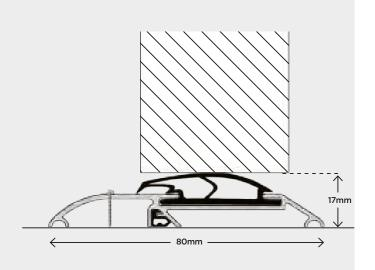
#### Inward & Outward

Ref: 1.01.0450

Available in mill, gold, bronze & black

In sizes 933mm to 3000mm











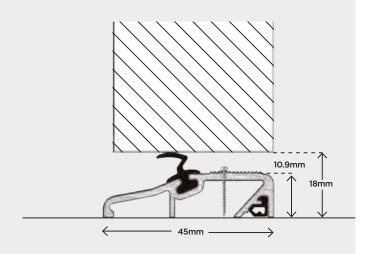
### Slimline

#### Inward & Outward

Ref: 1.01.0420

Available in mill & gold











### Kleertread 20 & 25

Inward & Outward

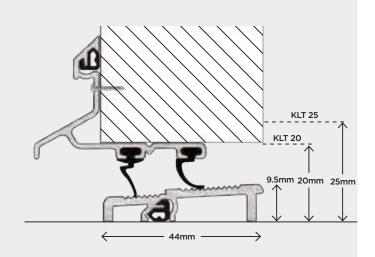
20 Ref: 1.01.0200

25 Ref: 1.01.0205

Available in mill, gold & black

In sizes 914mm to 3000mm











### Industrial/Commercial Threshold Weatherbar

#### Inward & Outward

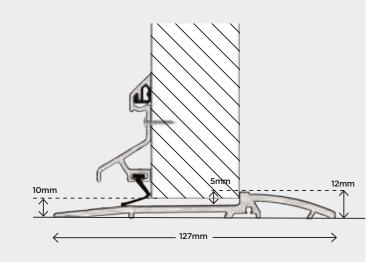
Ref: 1.01.0180

Accommodates forklifts & heavy goods vehicles

Suitable for roller shutters

Available in mill & gold











### **Commercial Door Threshold 91**

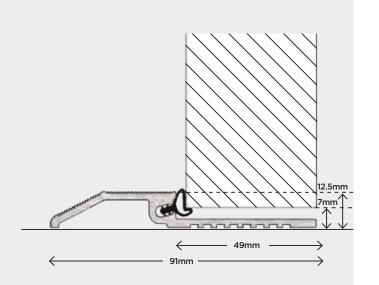
#### Inward & Outward

Ref: 1.01.0453

Available in mill & gold

In sizes 1000mm to 3000mm











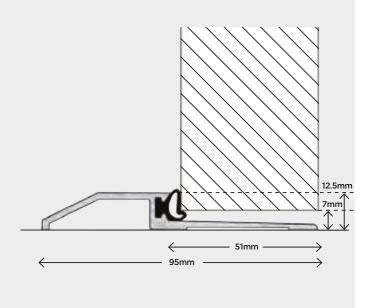
### **Commercial Door Threshold 95**

#### Inward & Outward

Ref: 1.01.0448

Available in mill











### **Commercial Door Threshold 100**

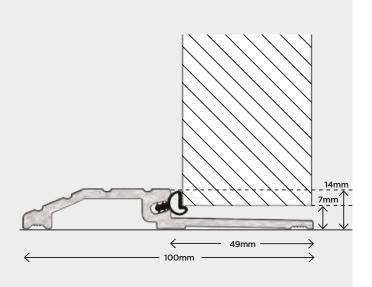
#### Inward & Outward

Ref: 1.01.0458

Available in mill

In sizes 1000mm to 3600mm











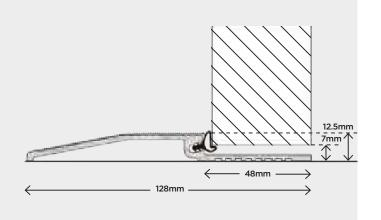
### **Commercial Door Threshold 128**

#### **Inward & Outward**

Ref: 1.01.0454

Available in mill











### MXS 15/2

#### Inward

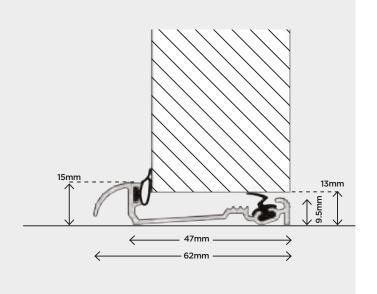
#### Ref: 1.01.0317

Accepts MWK Striker Block for flush bolts in double doors

Available in mill, gold & black

In sizes 914mm to 3000mm











### MXS 15/2 RITB

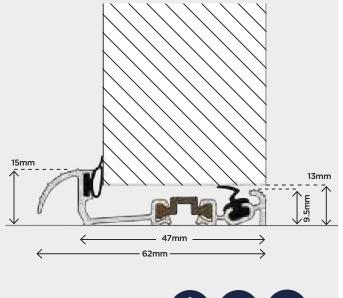
#### Inward

Ref: 1.01.0760

Thermally broken prevents condensation

Available in bright silver and gold











### MXS 15/4

#### Inward

#### Ref: 1.01.0313

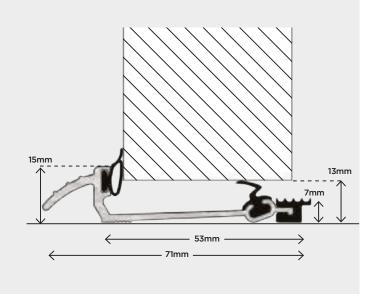
Accepts Standard Striker Block for flush bolts in double doors

Rear thermal barrier prevents condensation

Available in mill & gold

In sizes 1000mm to 3000mm











### MXS 15/56

#### Inward

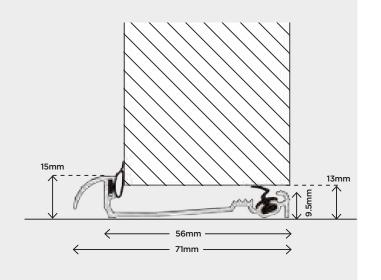
#### Ref: 1.01.0314

Designed for 56mm thick doors

Accepts MWK Striker Block for flush bolts in double doors

Available in mill, gold & black











### MXS 15/68

#### Inward

#### Ref: 1.01.0312

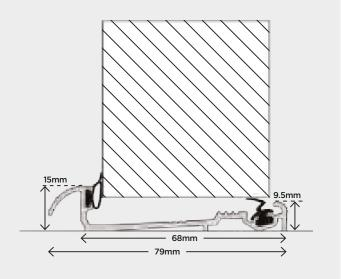
Designed for 56mm thick doors

Accepts MWK Striker Block for flush bolts in double doors

Available in mill & gold

In sizes 914mm to 3000mm











### **MXS 15/68 RITB**

#### Inward

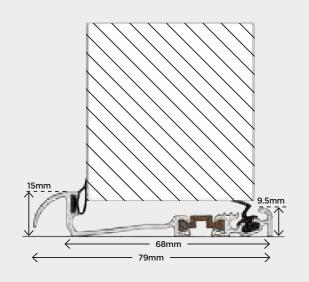
#### Ref: 1.01.0764

Designed for 56mm thick doors

Thermally broken prevents condensation

Available in mill & gold











### MDS 70 RITB

#### Inward

#### Ref: 1.01.0770

Thermally broken to meet thermal bridging and insulation requirements

Accepts both internal and FSB Endcaps

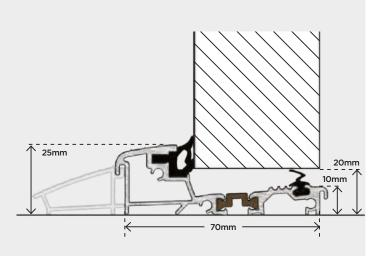
Optional front ramp available separately

Accepts MWK Striker Block for flush bolts in double doors

Available in gold & SAA

In sizes 1000mm to 3000mm











### MDS 70 RITB Outward Infill

#### Outward

#### Ref: 1.01.0773

Converts MDS 70 RITB to outward opening

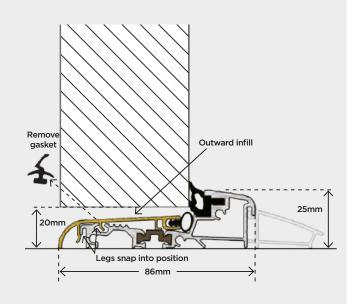
Remove gasket as per illustration

Insert outward infill

Optional ramp available separately

Available in gold & SAA











### **MDS 70 Subsill RITB**

#### Inward

#### Ref: 1.01.0772

Designed for use with PVC, Wood or Composite Subsill

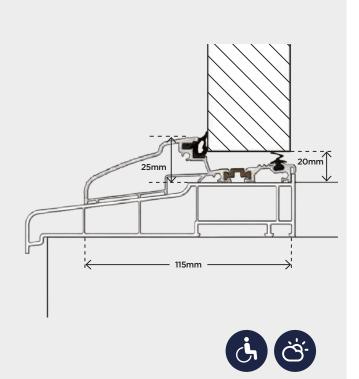
Thermally broken prevents condensation

Accepts MWK Striker Block for flush bolts in double doors

Available in SAA & gold

In sizes 1000mm to 3000mm





### **MDS 70 RITB Endcaps**


**Internal Endcap** 




Internal Endcap



FSB Endcap



FSB Endcap



#### Internal endcaps available

Deceuninck 2833 Sculptured
Duraflex 7504 Comp Sculptured
Duraflex 7512 Sculptured
Eurocell Eurologik Bevelled / Ovolo
Eurocell EWS031 Comp Bevelled
Halo Rustique Comp & PVC Sculptured
Halo System 10 Comp Bevelled
Kommerling Alustar Bevelled
Kommerling C70 Bevelled /
O70 Sculptured

Liniar LSW016 PVC Sculptured
Liniar LSW018 Comp Sculptured
Profile 22 Optima Composite Bevelled
Rehau S706 Bevelled / Sculptured
Rehau Total 70 Comp Bevelled
Selecta Advance 70 Bevelled
Sheerframe 8000 Sculptured
Spectus Elite 70 Bevelled
Swish 24/7 Sculptured
Veka FSS Sculptured
Veka M70 Bevelled

#### MDS FSB endcaps available

FSB Duraflex 7512 Sculptured
FSB Eurocell Eurologik PVC Sculptured
FSB Kommerling C70 PVC Bevelled
FSB Kommerling O70 PVC Sculptured
FSB Profile 22 Composite Black
FSB Profile 22 Optima (Comp) Bevelled
FSB Rehau S706 Comp Bevelled
FSB Rehau S706 PVC Bevelled /
Sculptured

#### OUM FSB endcaps available

FSB Duraflex 7512 PVC Sculptured FSB Profile 22 Optima Comp Bevelled FSB Rehau S706 PVC Bevelled

### **MDS 80**

#### Inward

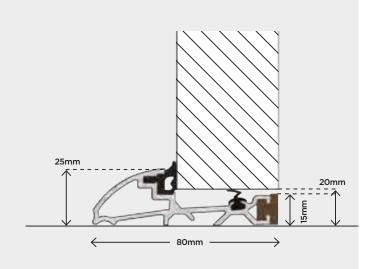
#### Ref: 1.01.0264

Rear thermal barrier prevents condensation

Available in gold & SAA

In sizes 914mm to 3000mm









### MDS 80/2 RITB

#### Inward

#### Ref: 1.01.0754

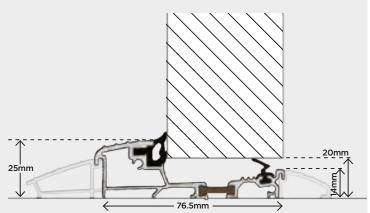
Thermally broken prevents condensation

Optional front & rear ramp available separately

Accepts MWK Striker Block for flush bolts in double doors

Available in gold & SAA











### MDS 80/2/58 RITB

#### Inward

#### Ref: 1.01.0753

Suitable for 58mm doors

Thermally broken prevents condensation

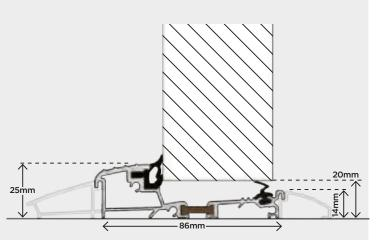
Optional front & rear ramp available separately

Accepts MWK Striker Block for flush bolts in double doors

Available in gold & SAA

In sizes 1000mm to 3000mm











### MDS 25/5/2 RITB

#### Inward

#### Ref: 1.01.0750

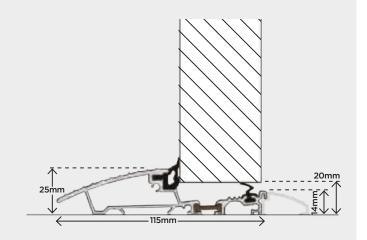
Thermally broken prevents condensation

Optional rear ramp available separately

Accepts MWK Striker Block for flush bolts in double doors

Available in gold & SAA











### **MDS 25/58 RITB**

#### Inward

#### Ref: 1.01.0751

Suitable for 58mm doors

Thermally broken prevents condensation

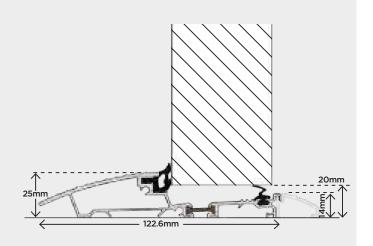
Optional rear ramp available separately

Accepts MWK Striker Block for flush bolts in double doors

Available in gold & SAA

In sizes 1000mm to 3000mm











### MDS 150 RITB

#### Inward

#### Ref: 1.01.0756

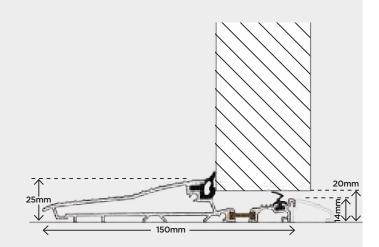
Thermally broken prevents condensation

Optional rear ramp available separately

Accepts MWK Striker Block for flush bolts in double doors

Available in gold & SAA











### MDS 150/58 RITB

#### Inward

#### Ref: 1.01.0761

Suitable for 58mm doors

Thermally broken prevents condensation

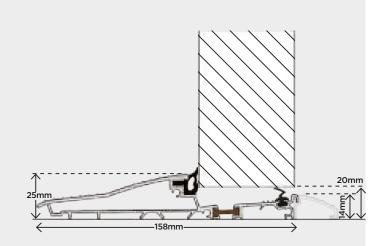
Optional rear ramp available separately

Accepts MWK Striker Block for flush bolts in double doors

Available in gold & SAA

In sizes 1000mm to 3000mm











### MDS Front Ramp / OUM Rear Ramp

#### Ref: 1.01.0763

Suitable for: MDS 80/2 RITB, MDS 80/2/58 RITB, MDS 70 RITB, OUM 70 RITB, OUM 70 Subsill RITB, OUM 80 RITB, OUM 125 RITB, OUM 150 RITB

Available in gold & SAA

In sizes 1000mm to 3000mm

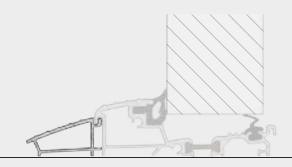
### **MDS Rear Ramp**

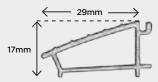
#### Ref: 1.01.0762

Suitable for: MDS 25/5/2 RITB, MDS 25/58 RITB, MDS 80/2 RITB, MDS 80/2/58 RITB, MDS 150 RITB, MDS 150/58 RITB

Available in gold & SAA

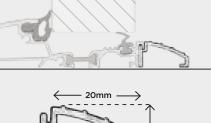
In sizes 1000mm to 3000mm











12.5mm

### Sidelight Infill

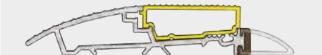
#### Ref: 1.01.0268

This profile fits into the channel of the MDS range of weatherbars allowing the sidelight to sit on top

Supplied complete with end caps

Available in mill & gold

In sizes 1000mm to 3000mm



### Aluminium Door Infill 51mm x 22mm

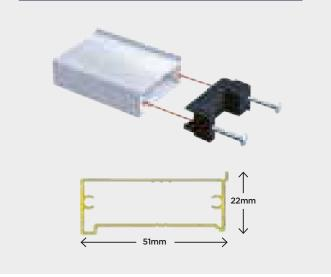
#### Ref: 1.01.0350

Fits to bottom of PVC Door to give a flush finish

Supplied with rebated endcaps to accept lock wraparound.

Available in SAA & Gold

In sizes from 1000mm to 3000mm



### **MWK 20**

#### Inward

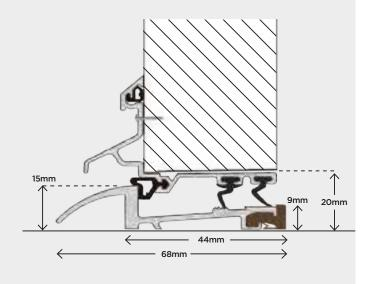
#### Ref: 1.01.0280

No seals underfoot to be damaged by foot traffic

Rear thermal barrier prevents condensation

Available in mill, gold, bronze & black











### MWK R/2/20

#### Inward

#### Ref: 1.01.0286

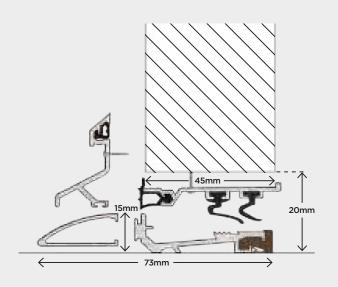
Separate components eliminates need for notching

Rear thermal barrier prevents condensation

Available in mill & gold

In sizes 914mm to 3000mm











### **MWK 25**

#### Inward

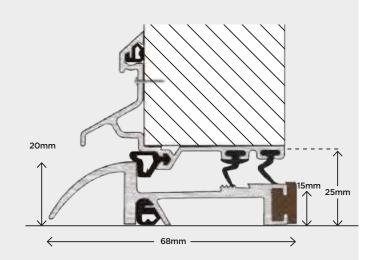
#### Ref: 1.01.0290

No seals underfoot to be damaged by foot traffic

Rear thermal barrier prevents condensation

Available in mill & gold









### MWK R/2/25/MK2

#### Inward

#### Ref: 1.01.0460

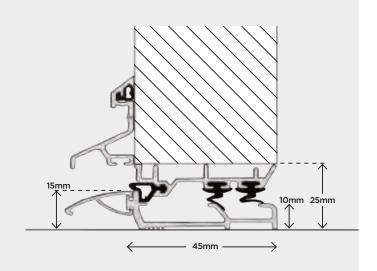
No seals underfoot to be damaged by foot traffic

Detachable front ramp eliminates need for notching

Available in mill & gold

In sizes 914mm to 3000mm











### **MWK 27**

#### Inward

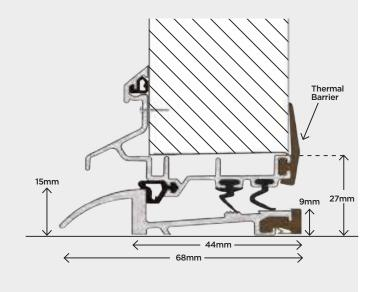
#### Ref: 1.01.0297

No seals underfoot to be damaged by foot traffic

Rear thermal barrier prevents condensation

Available in mill & gold











### **Auto Seal**

#### Inward

#### Ref: 1.01.0016

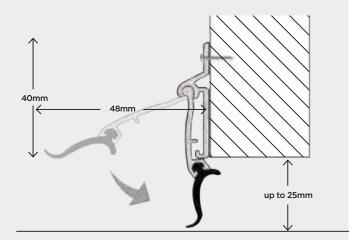
An automatic rise & fall draught excluder

Barrier free access ideal for wheelchairs

Available in gold & SAA

In sizes 914mm to 1220mm











### **OUM**

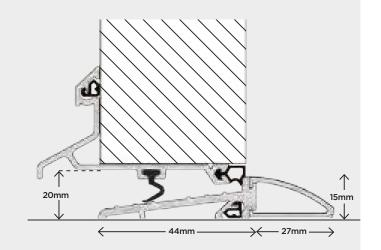
#### Outward

#### Ref: 1.01.0330

No seals underfoot to be damaged by foot traffic

Available in mill & gold











### **OUM Thicker Door**

#### Outward

#### Ref: 1.01.0331

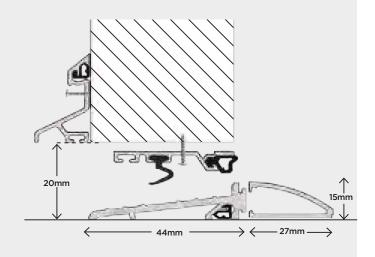
Designed for doors 44mm thick & over

Separate deflector & seal carrier

Available in mill & gold

In sizes 914mm to 3000mm











### **OUM 2 RITB**

#### Outward

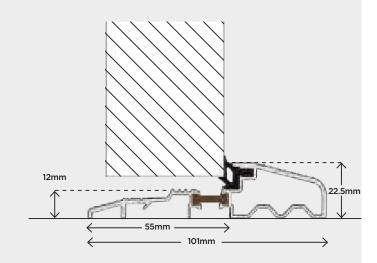
Ref: 1.01.0759

Thermally broken prevents condensation

Accepts MWK Striker Block for flush bolts in double doors

Available in gold & SAA









### OUM 4

#### Outward

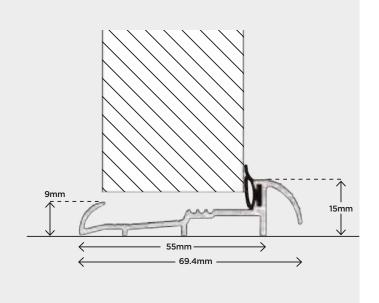
#### Ref: 1.01.0339

Accepts MWK Striker Block for flush bolts in double doors

Available in mill, gold, black & bronze

In sizes 914mm to 3000mm











### **OUM 5 RITB**

#### Outward

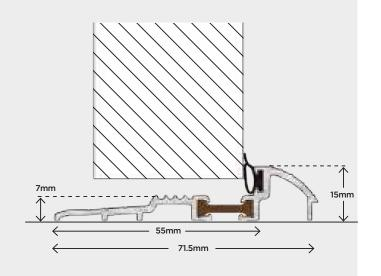
#### Ref: 1.01.0758

Accepts MWK Striker Block for flush bolts in double doors

Thermally broken prevents condensation

Available in mill & gold











### OUM 6

#### Outward

#### Ref: 1.01.0343

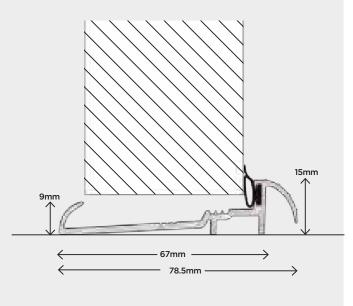
Designed for doors 56mm thick and over

Accepts MWK Striker Block for flush bolts in double doors

Available in mill, gold and black

In sizes 914mm to 3000mm











### **OUM 70 RITB**

#### Outward

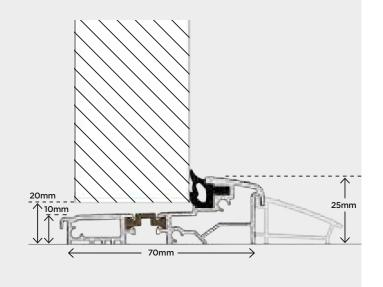
#### Ref: 1.01.0775

Thermally broken prevents condensation

Optional rear ramp available separately

Available in gold & SAA











### **OUM 80 RITB**

#### Outward

#### Ref: 1.01.0765

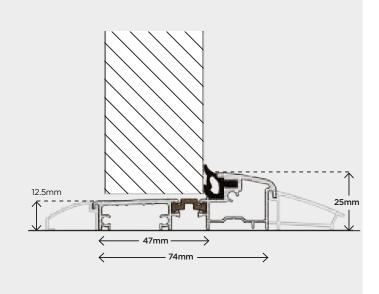
Thermally broken prevents condensation

Optional front & rear ramp available separately

Available in gold & SAA

In sizes 1000mm to 3000mm











### **OUM 125 RITB**

#### Outward

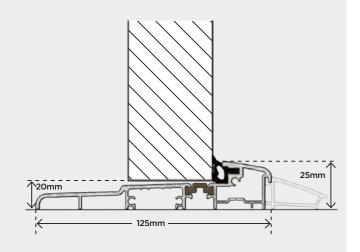
#### Ref: 1.01.0767

Thermally broken prevents condensation

Optional rear ramp available separately

Available in gold & SAA











### **OUM 70 Subsill RITB**

#### Outward

#### Ref: 1.01.0774

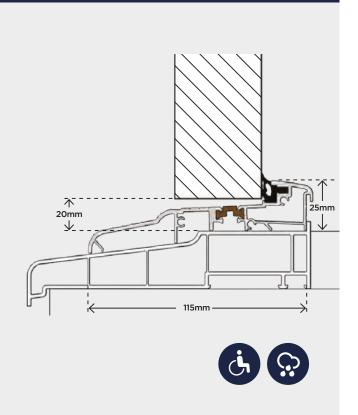
Designed for use with PVC, Wood or Composite Subsill

Thermally broken prevents condensation

Available in gold & SAA

In sizes 1000mm to 3000mm





### **OUM 150 RITB**

#### Outward

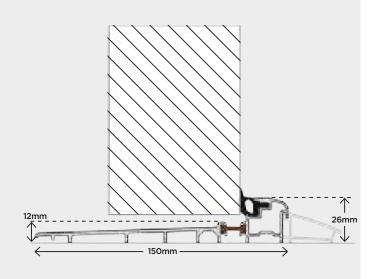
Ref: 1.01.0757

Thermally broken prevents condensation

Optional rear ramp available separately

Available in gold & SAA









### Weatherten Bar Lowline

#### Inward

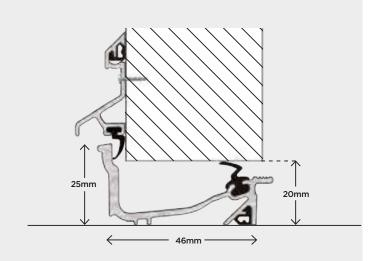
#### Ref: 1.01.0501

Accepts Standard Striker Block for flush bolts in double doors.

Available in mill, gold, bronze & black

In sizes 914mm to 3000mm








### Weatherten Bar

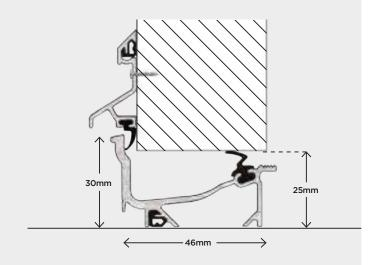
#### Inward

#### Ref: 1.01.0500

Accepts Standard Striker Block for flush bolts in double doors

Available in mill, gold, bronze & black







### **Macclex Lowline**

#### Inward

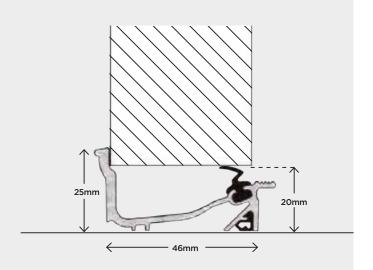
#### Ref: 1.01.0305

Accepts Standard Striker Block for flush bolts in double doors

Available in mill, gold, bronze & black

In sizes 914mm to 3000mm







### Macclex

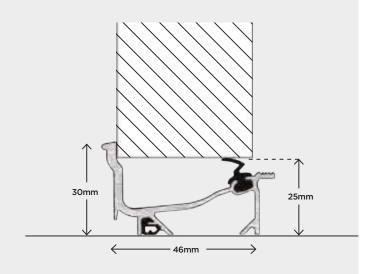
#### Inward

#### Ref: 1.01.0300

Accepts Standard Striker Block for flush bolts in double doors

Available in mill, gold, bronze & black







### Bristlex

#### Inward

#### Ref: 1.01.0070

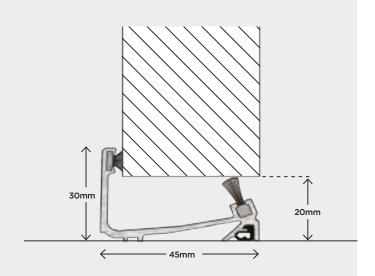
Front seal pile

Rear seal bristle

Available in mill & gold

In sizes 914mm to 3000mm







### Hi-Per Bar

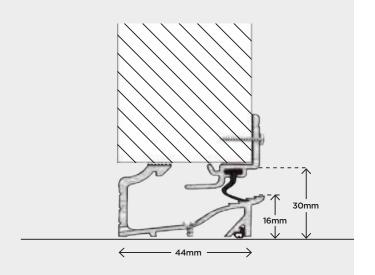
#### Inward

#### Ref: 1.01.0170

No seals underfoot to be damaged by foot traffic

Available in mill, gold, bronze & black







### Double Sealing Sill

#### Inward & Outward

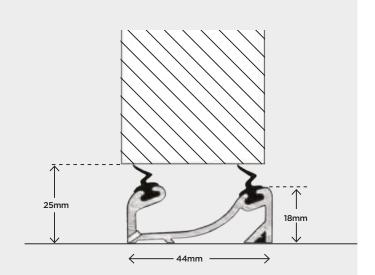
#### Ref: 1.01.0120

Accepts Standard Striker Block for flush bolts in double doors

Available in mill & gold

In sizes 914mm to 3000mm







### OUD

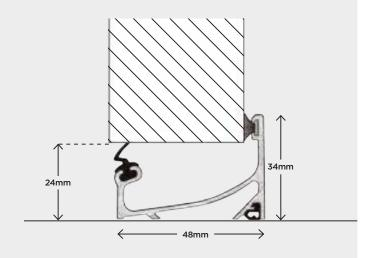
#### Outward

#### Ref: 1.01.0325

Accepts Standard Striker Block for flush bolts in double doors

Available in mill, gold, bronze & black








Accessories www.exitex.com

### **MWK Striker Block & Accessories**

 MWK Striker Block can be supplied blank (a) or pre-machined for adjustment (b) & (c)




2. Optional Striker Block Thimble can be used in conjunction with the MWK Striker Block or on its own (d)



### MDS / OUM Lock Keep / Bucket Keep

- a. MDS/OUM Lock Keep Ref: 1.01.0635.0000.30
- b. MDS/OUM Bucket Keep Ref: 1.01.0636.0000.00
- c. MDS 70 RITB Outward Infill Ref: 1.01.0773
- d. MDS 70 RITB Ref: 1.01.0770





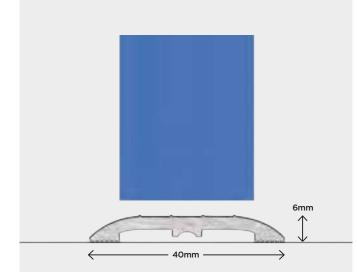


### CDT 40 Tie Bar

#### Ref: 1.01.0496

Available in SAA

In sizes 1000mm to 3000mm

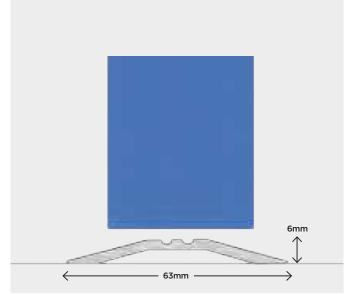


### CDT 63 Tie Bar

#### Ref: 1.01.0449

Available in mill

In sizes 1000mm to 3000mm

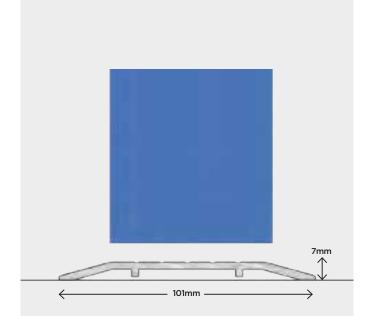


### CDT 101 Tie Bar

#### Ref: 1.01.0447

Available in mill

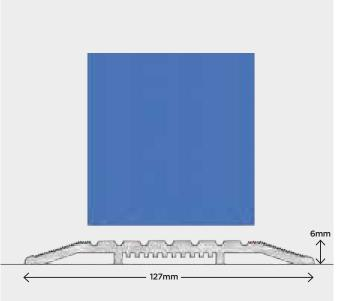
In sizes 1000mm to 3000mm



### CDT 127 Tie Bar

#### Ref: 1.01.0456

Available in mill



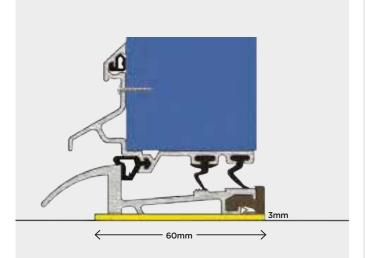
32 Aluminium Tiebars www.exitex.com

### 3x60 Flat Tie Bar

#### Ref: 1.01.0259

Available in mill

In sizes 1000mm to 3000mm

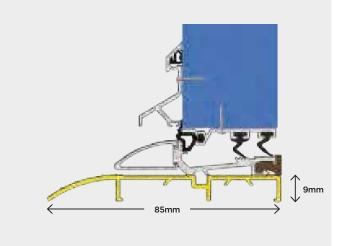


### PTB 85 Tie Bar

#### Ref: 1.01.0340

Available in mill & gold

In sizes 1000mm to 3000mm

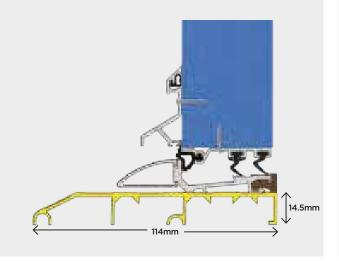


### PTB 114 Tie Bar

#### Ref: 1.01.0341

Available in mill & gold

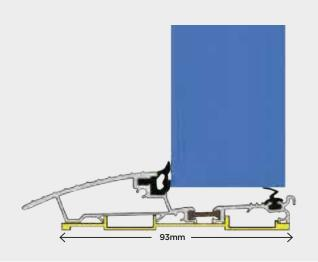
In sizes 1000mm to 3000mm



### MDS 25 Tie Bar

#### Ref: 1.01.0256

Available in mill



### **Deflector 20**

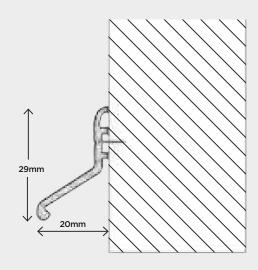
#### Inward

Ref: 1.01.0110

Available in mill, gold, white, black & bronze

In sizes 914mm to 3000mm







33

### **Conceal Fix Expelex**

#### Inward & Outward

With Seal Ref: 1.01.0142

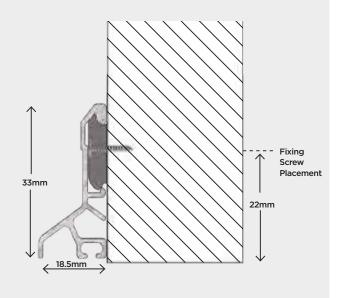
Without Seal Ref: 1.01.0143

No visible screws

Available in mill, gold, black, white, blue, green, red, slate grey, anthracite grey, clay brown, cream & chartwell green

In size 914mm







**Deflectors** www.exitex.com

### **Radius Concealed Screw Fix Deflector**

#### Inward & Outward

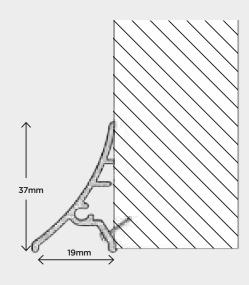
#### Ref: 1.01.0148

No visible screws

Available in mill, gold, black, green, red, blue, white, slate grey, anthracite grey, clay brown, cream & chartwell green

In size 914mm (mill & gold to 3000mm)







### **Expelex**

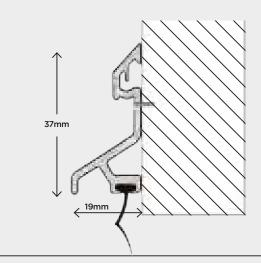
#### Inward & Outward

With Seal Ref: 1.01.0145

Without Seal Ref: 1.01.0146

Available in mill, gold, bronze, black, white, green & red







# **ERD Rain Deflector**

Inward & Outward

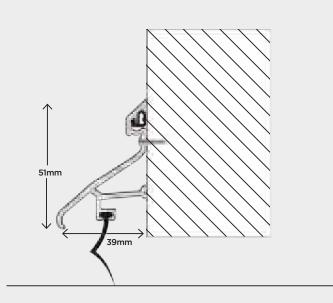
With Seal Ref: 1.01.0132

Without Seal Ref: 1.01.0130

Available in mill & gold

In sizes 914mm to 3000mm







### Garex


### Inward, Outward & Roller Shutter doors

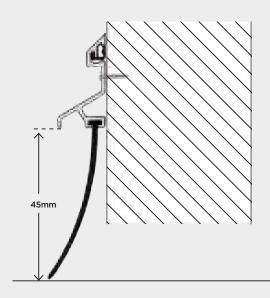
Ref: 1.01.0163

Suitable for steel, timber or composite doors

Available in mill, gold, bronze, black & white

In sizes 914mm to 3000mm











# Garin

### Inward, Outward & Roller Shutter doors

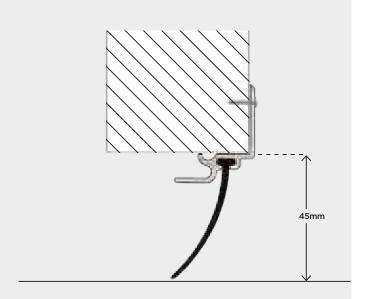
Ref: 1.01.0160

Suitable for steel, timber or composite doors

Available in mill, gold, bronze, black & white

In sizes 914mm to 3000mm











### **GIFS & IFS**

Inward, Outward & Roller Shutter doors

GIFS Ref: 1.01.0185

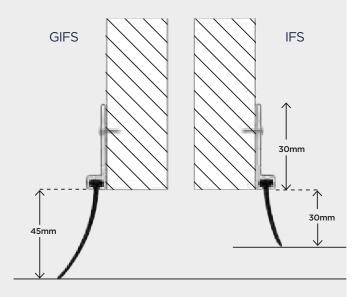
IFS Ref: 1.01.0182

Suitable for steel, timber or composite doors

Available in mill

In sizes 914mm to 3000mm











Bi-Fold Threshold www.exitex.com 37

# **Bi-Fold Threshold**

Outward

Ref: 1.01.0440

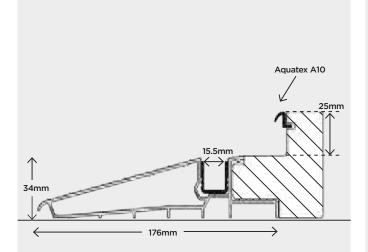
In sizes 1000mm to 3000mm

Available in SAA, gold, black & brown






# **Machining Detail**



# Bi-Fold Threshold Endcap

Ref: 1.12.0268

Available in black



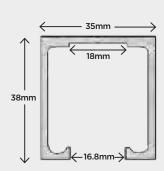


### **Bi-Fold Head Track**

Ref: 1.01.0441

In sizes 1000mm to 3000mm

Available in SAA



### **Bi-Fold Connector**

Ref: 1.12.0269

Available in black



38 Stable Door Kit www.exitex.com

### Stable Door Kit

#### Ref: 1.01.0965

Stable Door Kit consists of:

A. Conceal Fix Expelex (914mm x 2 pieces)

**B.** Double Door Centre Seal 16mm (914mm x 2 pieces)

Prevents rain and draughts where the stable door meets in the centre

Conceal Fix Expelex deflect the water away from both door panels

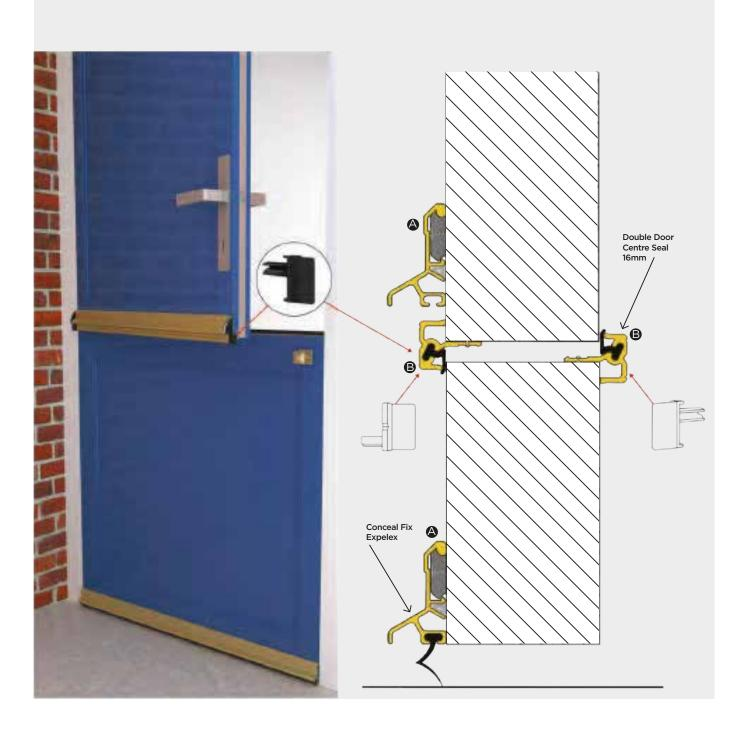
The Double Door Centre Seal creates a rain and draught seal between the two doors

Endcaps give extra protection against draughts.

Available in gold, mill, white, black, blue, green & red







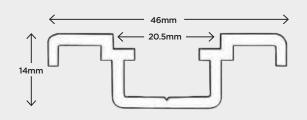
# LE2/46/20

#### Aluminium

For 20mm Lock Face Plate

Available in white RAL 9016, brown RAL 8003 & brown RAL 8017

In size 2100mm



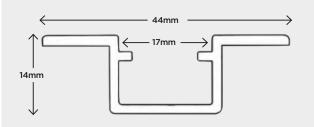
### LE5/44/16

#### Aluminium

For 16mm Lock Face Plate

Available in white RAL 9010, white RAL 9016, brown RAL 8001, brown RAL 8016 & brown RAL 8017

In size 2100mm



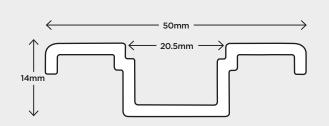
# LE8/50/20

### Aluminium

For 20mm Lock Face Plate

Available in white RAL 9010

In size 2100mm



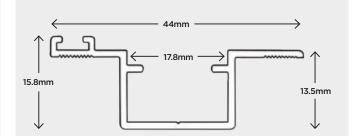
# LE4/44/16

#### Aluminium

For 16mm Lock Face Plate

Available in white RAL 9910

In size 2100mm



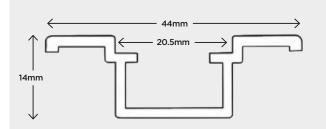
# LE6/44/20

#### Aluminium

For 20mm Lock Face Plate

Available in white RAL 9010, white RAL 9016, brown RAL 8003 & brown RAL 8017

In size 2100mm

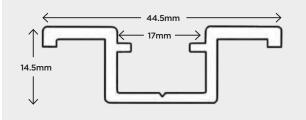


# LE9/44/16

### PVC

For 16mm Lock Face Plate

Available in white



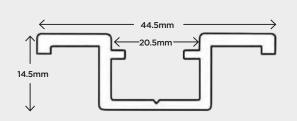
# LE10/44/20

#### PVC

For 20mm Lock Face Plate

Available in white

In size 2100mm



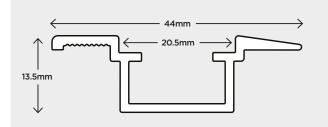
# LE19/44/20

#### Aluminium

For 20mm Lock Face Plate

Available in white RAL 9010

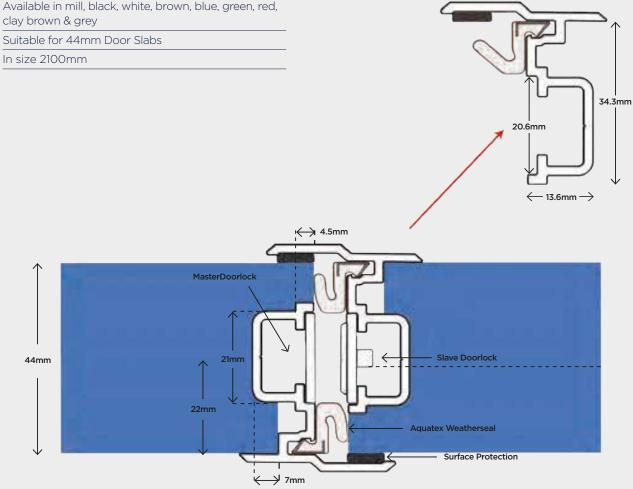
In size 2100mm



### **Double Door Rebate Lock Set**

#### Aluminium

Available in mill, black, white, brown, blue, green, red, clay brown & grey



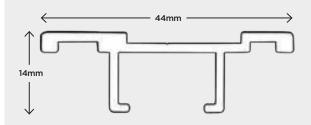
### HE3/44

#### Aluminium

Suitable for 44mm door

Available in white RAL 9010, brown RAL 8011 & brown RAL 8017

In size 2100mm




# HE4/44

#### Aluminium

Suitable for 44mm door

Available in white RAL 9010, white RAL 9910, brown RAL 8011 & brown RAL 8017

In size 2100mm



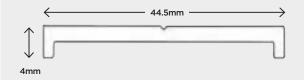
# HE6/44

#### Aluminium

Suitable for 44mm door

Available in white RAL 9016, brown RAL 8001, brown RAL 8003, brown RAL 8016 & brown RAL 8017

In size 2100mm




# HE8/44

#### Aluminium

Suitable for 44mm door

Available in white RAL 9010 & brown RAL 8017



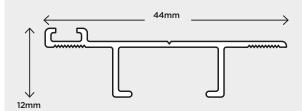
# HE9/44

#### Aluminium

Suitable for 44mm door

Available in white RAL 9910

In size 2100mm



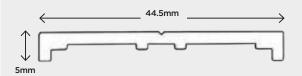
# HE11/44

#### Aluminium

Suitable for 44mm door

Available in white RAL 9016

In size 2100mm



# HE12/46

#### Aluminium

Suitable for 44mm door

Available in white RAL 9016, brown RAL 8003 & brown RAL 8017

In size 2100mm



# HE12/PVC

#### PVC

Suitable for 44mm door

Available in white & brown



Door Surrounds www.exitex.com 43

### **Standard Door Surround**

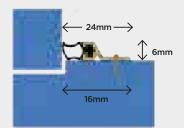
Screw Fix Ref: 1.01.0400

Pin Fix Ref: 1.01.0401

Aluminium carrier with TPE gasket

Available in mill, gold, bronze, black & white

In sizes 914mm, 2134mm, 2439mm, 5180mm & 6090mm





### Flex 'n' Seal

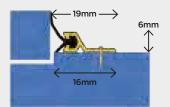
Screw Fix Ref: 1.01.0150

Pin Fix Ref: 1.01.0151

Aluminium carrier with EPDM rubber gasket

Available in mill, gold, bronze, black & white

In sizes 914mm, 2134mm, 2439mm, 5180mm & 6090mm





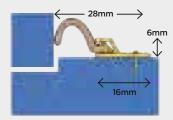
### **QDS**

#### Pin Fix Ref: 1.01.0415

Aluminium carrier with Aquatex™ gasket

Available in mill & gold

In sizes 914mm, 2134mm, 2439mm, 5180mm & 6090mm





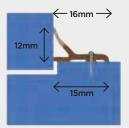
### Windor

#### Pin Fix Ref: 1.01.0455

Dualhard PVC door surround

Available in white & brown

In sizes 914mm, 2134mm & 5180mm





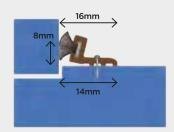
# **PVC Pile Weather Set**

### Pin Fix Ref: 1.01.0345

PVC carrier with polypropylene pile

Available in white & brown

In sizes 914mm, 2134mm & 5180mm





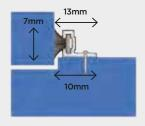
### **Aluminium Pile Weather Set**

### Pin Fix Ref: 1.01.0347

Aluminium carrier with polypropylene pile

Available in mill

In sizes 914mm, 2134mm & 5180mm





44 Door Surrounds www.exitex.com

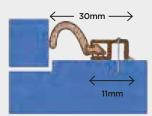
### **QBS External**

#### Ref: 1.22.0001

PVC carrier with Aquatex™ gasket

Available in brown & white

In sizes 2030mm & 5180mm





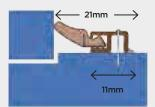
### **QBS Internal**

#### Ref: 1.22.0003

PVC carrier with Aquatex™ gasket

Available in brown & white

In sizes 2030mm & 5180mm






### Bladex

#### Screw Fix Ref: 1.01.0019

Aluminium carrier with TPE flipper

Available in mill, gold, & brown

In size 914mm




### **Bladeseal**

#### Pin Fix Ref: 1.01.0074

Dualhard PVC door bottom

Available in brown & white

In size 914mm




### **Double Door Centre Seal 16mm**

### Ref: 1.01.0105

Aluminium carrier with EPDM rubber seal

Available in mill, gold, brown, white & black

In size 2400mm



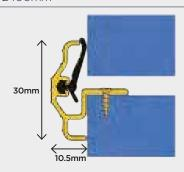


# **Double Door Centre Seal 30mm**

### Ref: 1.01.0106

Aluminium carrier with EPDM rubber seal

Available in mill, gold, brown, white & black





### **E** Strip

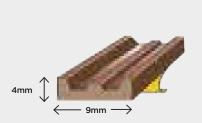
#### Ref: 1.03.0001

Self adhesive EPDM rubber

Seals gaps 2 - 3.5mm

Available in white & brown

Packed in 5m display pack or 100m reel





### **Self Adhesive Foam**

Standard 4mm thick x 6mm wide Ref: 1.01.0380

Extra wide 4mm thick x 10mm wide

Ref: 1.01.0382

Extra Thick 6mm thick x 8mm wide

Ref: 1.01.0384



Packed in 5m & 15m display packs (Extra Thick 5m only)



### Underdoor Foam Draught Excluder

### Ref: 1.01.0941.0950.00

Fits all Internal Doors

Easily Installed

Available in grey

In size 950 mm





### P Strip

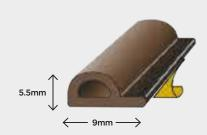
#### Ref: 1.03.0002

Self adhesive EPDM rubber

Seals gaps 2 - 5mm

Available in white, brown & black

Packed in 5m display pack or 100m reel

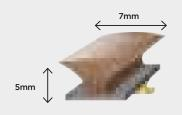


### Self Adhesive Polyproplene Pile

#### Ref: 1.01.0425

Available in white, brown & grey

Packed in 5m display pack or 100m reel





## **Glazing Film**

1.8 sq metre - Ref: 1.01.0391

4.5 sq metre - Ref: 1.01.0390

9 sq metre - Ref: 1.01.0392

Creates a secondary glazing effect on windows

Prevents draughts

Reduces heating costs





### **Insulating External Tap Cover**

#### Ref: 1.01.0980

Frost Protection for taps

Fits most taps

Easy to install

Taps can be used with cover left on



# PVC Letterplate Seal with & without flap

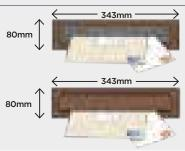
Without Flap Ref: 1.01.0212 / With Flap Ref: 1.01.0210

Available in white & brown

High impact PVC with long lasting bristle.

Stops draughts, dust & rain

For internal use



### **Aluminium Brushstrip**

### Ref: 1.01.0062-65

Bristle heights 18mm, 30mm, 40mm, 50mm

Available in mill & gold

In sizes 914mm to 2134mm



### **Radiator Heat Reflector Foil**

#### Ref: 1.01.0397

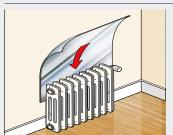
Fits all radiators

In size 5m x 500mm approx

Reflects warmth, increases

heating effect

Easily fitted





# Aluminium Letterplate Seal with flap

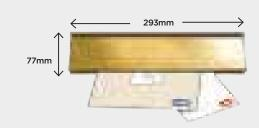
#### Ref: 1.01.0210

Available in gold, SAA & black

Aluminium flap with long lasting bristle

Stops draughts, dust & rain

For internal use



### **PVC Brushstrip**

### Ref: 1.01.0032-35

Bristle heights 18mm, 30mm, 40mm, 50mm

Available in white & brown

In sizes 914mm to 2134mm



# Brushstrip Concealed Fixings - Pecan

### Ref: 1.01.0042.0914.42

Bristle height 18mm

In size 914mm



# Brushstrip Concealed Fixings - Mahogany

### Ref: 1.01.0042.0914.41

Bristle height 18mm

In size 914mm




### Brushstrip 45° - 50mm bristle

### Ref: 1.01.0204

Available in mill

In sizes 1000mm to 3000mm



# Brushstrip Concealed Fixings - Light Oak

### Ref: 1.01.0042.0914.40

Bristle height 18mm

In size 914mm



### Brushstrip 45° - 30mm bristle

### Ref: 1.01.0203

Available in mill

In sizes 1000mm to 3000mm




### Brushstrip 45° - 65mm bristle

### Ref: 1.01.0202

Available in mill

In sizes 1000mm to 3000mm



# **Industrial Brushstrips 90°**

90° Brushstrip with 25mm Bristle - Ref: 1.01.0196

90° Brushstrip with 50mm Bristle - Ref: 1.01.0195

90° Brushstrip with 80mm Bristle - Ref: 1.01.0194

90° Brushstrip with 100mm Bristle - Ref: 1.01.0186

Available in mill


In sizes 1000mm to 3000mm



90° Brushstrip with 120mm Bristle - Ref: 1.01.0187

90° Brushstrip with 150mm Bristle - Ref: 1.01.0188

90° Brushstrip with 200mm Bristle - Ref: 1.01.0189



### Industrial Brushstrip 180°

180° Brushstrip with 25mm Bristle - Ref: 1.01.0087

180° Brushstrip with 50mm Bristle - Ref: 1.01.0193

180° Brushstrip with 80mm Bristle - Ref: 1.01.0075

180° Brushstrip with 120mm Bristle - Ref: 1.01.0076

Available in mill, white & black


In sizes 914mm to 3000mm



180° Brushstrip with 100mm Bristle - Ref: 1.01.0082

180° Brushstrip with 150mm Bristle - Ref: 1.01.0083

180° Brushstrip with 200mm Bristle - Ref: 1.01.0084



# Digitex Superior Front Finger Guard

#### Ref: 1.10.0403

Heavy duty front finger guard

Suitable for commercial applications

Anodised Aluminium carrier with concealed fixings

Fits most doors, prepacked with fixings

Available in white, brown & black

In size 2100mm



### **Digitex Front Finger Guard**

#### Ref: 1.10.0401

Prevents fingers being trapped

Fits most doors, prepacked with fixings

Available in white, brown & grey

In size 1960mm



### **Digitex Rear Finger Guard**

#### Ref: 1.10.0400

Covers the rear hinges of a door preventing fingers getting trapped

Fits most doors, prepacked with fixings

Available in white, brown & grey

In size 1960mm



### **Hingex Rear Finger Protector**

#### Ref: 1.10.0402

Fits between rear door hinges preventing fingers getting trapped

Fits most doors

Self-adhesive, easily fitted

Available in silver & white

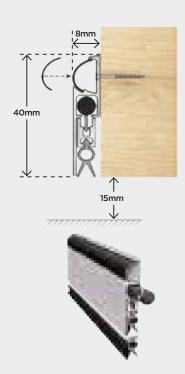


Acoustic Seals www.exitex.com

# Concealex Slimline Facefix (Retail)

### Ref: 1.50.0007.0930.31

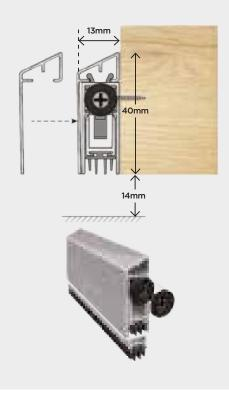
Application	All types of swing doors
Maximum drop	15mm
Trimming lengths	Up to 100mm on the opposite side to the plunger
Fixing	Surface Mounted screw fix with PVC Clip On Cover
Adjustment	Standard Phillips Screwdriver
Self-levelling	Yes
Seal	Silicone Rubber
Available in	SAA
In size	930mm



# **Concealex Facefix Dropseal (Retail)**

### Ref: 1.50.0011.0930.31

Application	All types of swing doors
Maximum drop	14mm
Trimming lengths	Up to 150mm on the opposite side to the plunger
Fixing	Surface mounted screw fix with aluminium clip on cover with nylon cap
Adjustment	Plunger adjustable with 3mm Allen Key
Self-levelling	Yes
Seal	Self-extinguishing co-extruded thermoplastic
Fire Tested	For 30 & 60 minutes to BS 476: Part 22
Smoke Tested	To BS EN 1634-3: 2001
Acoustic Tested	Up to 43DB to BS EN ISO 10140-2:2010
Available in	SAA
In size	930mm



# Concealex A8100

Ref: 1.50.0001	
Application	Timber doors, aluminium doors, security doors and PVC doors
Maximum drop	14mm
Trimming lengths	Up to 150mm on the opposite side to the plunger (length 260mm cannot be shortened, 330mm can be shortened 50mm)
Fixing	With screws supplied
Adjustment	Standard Phillips Screwdriver
Self-levelling	Yes
Seal	Co-extruded tubular seal in self-extinguishing TPE
Fire Tested	For 30 & 60 minutes to BS EN 1634-1: 2014
Smoke Tested	To BS EN 1634-3: 2001
Acoustic Tested	Up to 44DB to BS EN ISO 10140-2:2010
Available in	SAA
In sizes	260mm, 330mm, 426mm, 526mm, 626mm, 726mm, 826mm, 914mm, 926mm, 1026mm, 1130mm, 1230mm, 1330mm and 1430mm



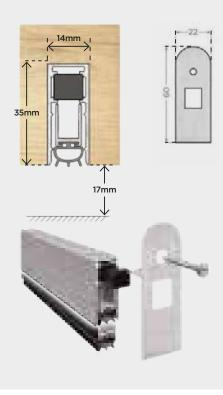
51



# Concealex A8100 Superior

### Ref: 1.50.0005

Application	Timber doors and security doors
Maximum drop	17mm
Trimming lengths	Up to 150mm on the opposite side to the plunger (length 330mm can be shortened 50mm, length 426mm can be shortened 135mm)
Fixing	With stainless steel bracket
Adjustment	Plunger with adjustable spring
Self-levelling	Yes
Seal	Sound insulating seal in self-extinguishing TPE
Fire Tested	For 30 & 60 minutes to BS EN 1634-1: 2014
Smoke Tested	To BS EN 1634-3: 2004
Acoustic Tested	Up to 44DB to BS EN ISO 10140-2:2010
Available in	SAA
In sizes	330mm, 426mm, 526mm, 626mm, 726mm, 826mm, 914mm, 926mm, 1026mm, 1130mm, 1230mm, 1330mm and 1430mm



# **BEM Stand**

Ref: 1.30.0006.0000.00

#### **Contains**

10 x Standard Door Surround 5180mm mill
10 x Standard Door Surround 5180mm gold
10 x Windor 5180mm white
10 x Windor 5180mm brown
10 x Threshex 933mm mill
10 x Threshex 933mm gold
10 x Macclex 15/2 914mm mill
10 x Macclex 15/2 914mm gold
10 x Expelex 914mm mill
10 x Expelex 914mm gold
10 x MWK 20 914mm mill
10 x MWK 20 914mm gold
10 x Brushstrip 914mm mill
10 x Brushstrip 914mm gold
10 x Brushstrip 914mm PVC white
10 x Brushstrip 914mm PVC brown
12 x E Strip 5m white
12 x E Strip 5m brown
12 x P Strip 5m white
12 x P Strip 5m brown
10 x Self Adhesive Foam 5m white
10 x Self Adhesive Foam 5m brown
10 v. Lattarralata Caal viitla flara vilaita



# Metal E, P & Brushstrip Stand

Ref: 1.30.0007.0000.00

10 x Letterplate Seal with flap white 10 x Letterplate Seal with flap brown 10 x Letterplate Seal with flap gold

### Contains

12 x E Strip 5m white
12 x E Strip 5m brown
12 x P Strip 5m white
12 x P Strip 5m brown
10 x Brushstrip 914mm mill
10 x Brushstrip 914mm gold
10 x Brushstrip 914mm PVC white
10 x Brushstrip 914mm PVC brown



### **Door Surround Display Stand**

Ref: 1.30.0009.0000.00

#### Contains

10 x Standard Door Surround 5180mm mill

10 x Standard Door Surround 5180mm gold

10 x Standard Door Surround 5180mm bronze

10 x Standard Door Surround 5180mm black

10 x Standard Door Surround 5180mm white



# Carpet Trims Stand

Ref: 1.30.0008.0000.00

### Contains

10 x Narrow Vinyl Cover Trim 914mm gold

10 x Narrow Vinyl Cover Trim 914mm SAA

10 x Carpet Cover Trim 914mm gold

10 x Carpet Cover Trim 914mm SAA

10 x Vinyl Edge Trim (Small) 914mm gold

10 x Vinyl Edge Trim (Small) 914mm SAA

10 x Single Nap Carpet Trim 914mm gold

 $10 \times Single Nap Carpet Trim 914mm SAA$ 

10 x Dual Edge Carpet Trim 914mm gold

10 x Dual Edge Carpet Trim 914mm SAA

 $10 \times \text{Vinyl} \text{ Edge Trim (Large)} 914 \text{mm gold}$ 

10 x Vinyl Edge Trim (Large) 914mm SAA



# Underdoor Foam Draught Excluder Display Unit

Ref: 1.30.0031.0000.00

#### **Contains**

 $25 \times Underdoor Foam Draught Excluders$ 

Ref: 1.01.0941.0950.00






## Radiator Heat Reflector Foil Display Unit

Ref: 1.30.0015.0000.00

#### Contains

25 x Radiator Heat Reflector Foil

Ref: 1.01.0397.0000.00







## Insulating External Tap Cover Display Unit

Ref: 1.30.0014.0000.00

#### **Contains**

25 x Insulating External Tap Covers

Ref: 1.01.0980.0000.00





### E & P Strip Display Unit

Ref: 1.30.0012.0000.00

## E, P & Brushstrip Display Unit

Ref: 1.30.0013.0000.00

### Contains

24 x E Strip 5m white

24 x E Strip 5m brown

24 x P Strip 5m white

24 x P Strip 5m brown

(E, P & Brushstrip Unit also contains 20 of each Brushstrip 914mm in mill, gold, white PVC and brown PVC)







56 Floor Trims www.exitex.com

### **Narrow Vinyl Cover Trim**

#### Ref: 1.33.0010

Conceals & protects joints between vinyl/hard floor coverings. Suits all grades/thicknesses.

In sizes 914mm & 2750mm

Available In SAA & gold anodised





# Carpet Cover Trim

#### Ref: 1.33.0030

Designed to cover the join between two soft/carpet floor coverings.

In sizes 914mm & 2750mm

Available In SAA & gold anodised





### **Laminate Square Edge Trim**


### Ref: 1.33.0100

Provides the perfect finish to edging of laminate and wood flooring.

In sizes 914mm & 2750mm

Available In SAA & gold anodised





# Vinyl/Carpet Cover Trim

#### Ref: 1.33.0020

Conceals & protects joints between vinyl/hard floor & carpet coverings.

In sizes 914mm & 2750mm

Available In SAA & gold anodised




### **Commercial Cover Trim**

#### Ref: 1.33.0040

Extra wide for covering large or damaged joints between any two floor coverings.

In sizes 914mm & 2750mm

Available In SAA & gold anodised



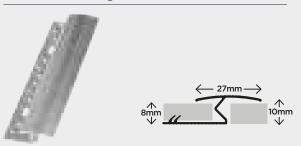
### Laminate Z Trim

### Ref: 1.33.0060

Provides the perfect finish between carpet and laminate/wood flooring.

In sizes - 914mm & 2750mm

Available In SAA & gold anodised



Floor Trims www.exitex.com 57

### Single Nap Carpet Trim

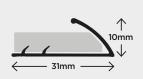
#### Ref: 1.33.0070

Provides the perfect finish for edging to carpets which require an underlay.

In sizes 914mm & 2750mm

Available In SAA & gold anodised





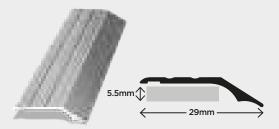
### Vinyl Edge Trim (Large)

#### Ref: 1.33.0090

Provides the perfect finish for vinyl/tiles/carpet up to 5.5mm thick.

In sizes 914mm & 2750mm

Available In SAA & gold anodised



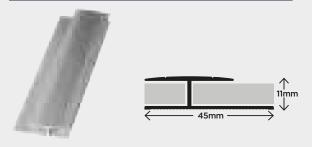
### **Double Edge Floor Trim**

### Ref: 1.33.0110

Designed for joining wood or laminate flooring. Ideal for doorways.

In sizes 914mm & 2750mm

Available In SAA & gold anodised



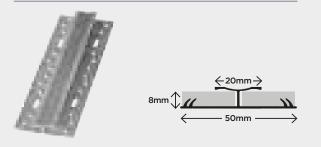
### **Dual Edge Carpet Trim**

#### Ref: 1.33.0080

Provides the perfect finish & secures two carpets neatly (not suitable on foam backed).

In sizes 914mm & 2750mm

Available In SAA & gold anodised



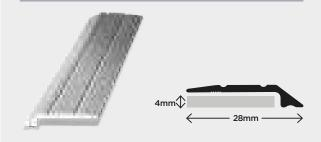
# Vinyl Edge Trim (Small)

#### Ref: 1.33.0050

Provides the perfect finish for vinyl/tiles/carpet up to 4mm thick.

In sizes 914mm & 2750mm

Available In SAA & gold anodised



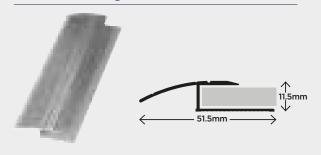
### **Round Edge Floor Trim**

### Ref: 1.33.0120

Designed for joining wood/ laminate floors to different levels.

In sizes 914mm & 2750mm

Available In SAA & gold anodised



### **Brochure Range**

- \_ Acoustic Seals Range
- \_ Capex & Cresfinex
- \_ Fire Protection
- \_ Joinery Seals & Glazing

### **Exitex Limited**

Dundalk, Ireland, A91 HK29

+353 42 937 1244 info@exitex.com

exitex.com

